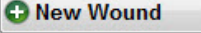


Wound VAC Documentation

We now have a way to document Wound VAC information. This is a new feature and it can only be used on the new Wound Assess screen. If your Wound Assess screen looks like the screen shot below then you will have this new option. See the article below on how to switch to the new wound assess screen and how to use this screen.


 **New Wound**


Please select a wound below to assess it


☐ Show Healed Wounds

Wound #	Type	Location	Stage	L	W	D	Status
---------	------	----------	-------	---	---	---	--------

0 Total Wounds

 Healed

 Assessed

 Not Assessed

Knowledgebase

<http://kb.barnestorm.biz/KnowledgebaseArticle51202.aspx>